
# **ORCHID N T LINIA** Description Architectural Bee Art luminary LOBELIA is a lighting luminary that is equipped with the highly-



efficient LED lighting sources. LOBELIA is made out of aluminium profile. LOBELIA luminaries are perfect to highlight the character of representative places; that have to maintain their elegant form, such as: entry area, receptions, restaurants, corridors etc.

#### Basic information

Family: **ORCHID NT LINIA** 

Product: ORCHID N T PLX WH 840 LINIA-EL-S-S 49 600 600 600

BLS0000010023 Index:

Pictograms:

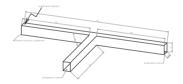


### Lighting and electrical parameters

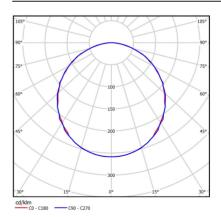
| Light source                              | LED                 |
|---|---------------------|
| Luminous flux LED [lm]                    | 6726                |
| LED power [W]                             | 33                  |
| Luminaire luminous flux [lm]              | 4974                |
| Power of luminaire [W]                    | 36                  |
| Luminaire's light efficiency [lm/W]       | 138                 |
| Color of the light [K]                    | 4000                |
| CRI                                       | >80                 |
| SDCM (LED sources)                        | 3                   |
| Photobiological risk class (IEC/EN 62471) | RG0                 |
| Protection against electric shock         | 1                   |
| Protection degree                         | IP44                |
| Voltage                                   | 220-240 V, 50-60 Hz |
| Lifetime of LED sources [h]               | 150000              |
| Lx/By                                     | L80/B50             |
| Operating temperature range [°C]          | 5÷30                |
| Driver                                    | LED Driver          |
|   |                     |

#### Mechanical parameters:

| Assembly         | ceiling mounted       |
|------------------|-----------------------|
| Material         | aluminium             |
| Color            | white                 |
| Diffuser         | PLXopalized           |
| Impact resistant | IK06                  |
| Dimensions [mm]  | 534 531 537 x 60 x 72 |



## A graph of light



Technical data may be changed. Photos of the luminaires may differ from reality. Date of last update: 25-04-2024

