
ORCHID PRO N W



Description

Architectural Be Art luminary LOBELIA is a lighting luminary that is equipped with the highly-efficient LED lighting sources. LOBELIA is made out of aluminium profile. LOBELIA luminaries are perfect to highlight the character of representative places; that have to maintain their elegant form, such as: entry area, receptions, restaurants, corridors etc.

Basic information

Family: ORCHID PRO N W

Product: ORCHID PRO N W PLX WH 830 123 4x1200

Index: BLS000006764

Pictograms:









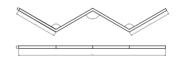


● Lighting and electrical parameters

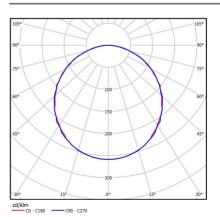
Light source	LED
Luminous flux LED [lm]	16666
LED power [W]	87.2
Luminaire luminous flux [lm]	12325
Power of luminaire [W]	94.2
Luminaire's light efficiency [lm/W]	131
Color of the light [K]	3000
CRI	>80
SDCM (LED sources)	3
Photobiological risk class (IEC/EN 62471)	RG0
Protection against electric shock	1
Protection degree	IP44
Voltage	220-240 V, 50-60 Hz
Lifetime of LED sources [h]	150000
Lx/By	L80/B10
Operating temperature range [°C]	5÷30
Driver	LED Driver

Mechanical parameters:

4x1145 x 60 x 72
IK06
PLXopalized
white
aluminium
ceiling mounted



A graph of light



Technical data may be changed. Photos of the luminaires may differ from reality. Date of last update: 25-04-2024

